



Rezervejo 3.1

Documentation



Rezervejo 3.1

Tool developed by the Libraries of Artevelde University College, Used by the libraries and several other Artevelde services, Use it via:

https://www.arteveldehogeschool.be/mediatheken/reserveer/



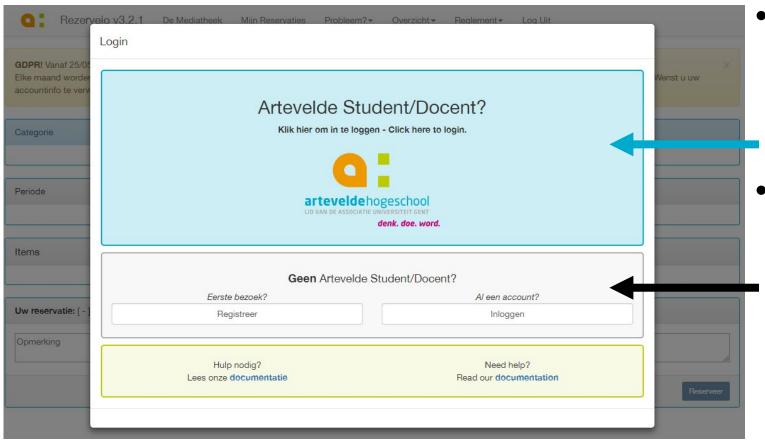
First: an apology

For now, there is no English version of this tool. Our apologies for that.

Our developers our working very hard to create an English version.



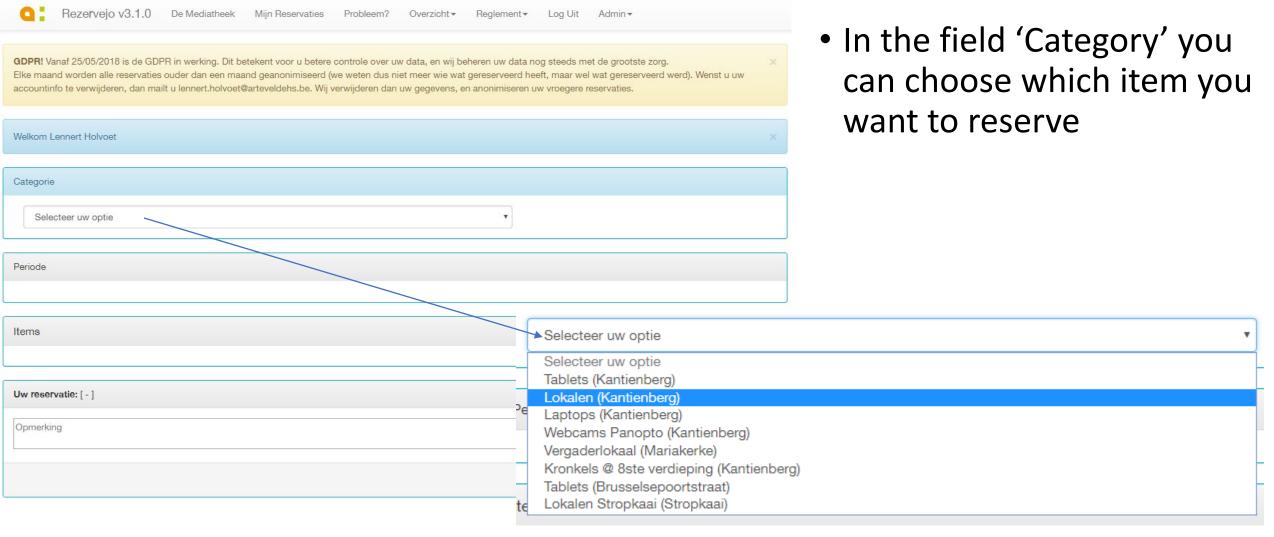
Logging in



- Do you have an
 Arteveldeaccount (student or
 personnel)? Use the
 Artevelde-logo to log in,
- Not a student at Artevelde? If it is your first visit, register an account. After that, you can log in with the account you made.

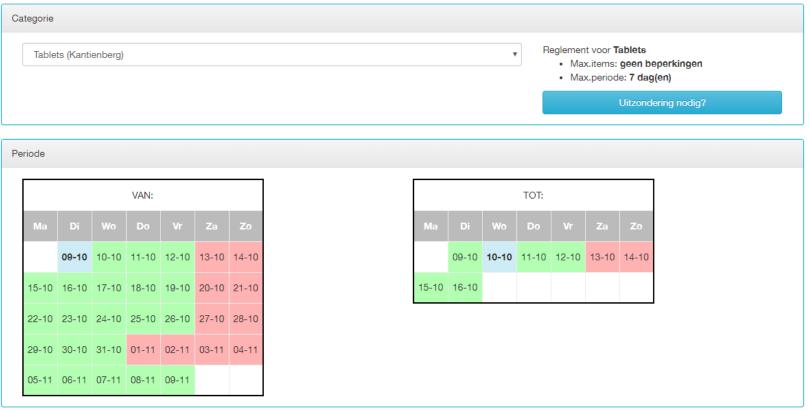


Reserving: step by step: Category





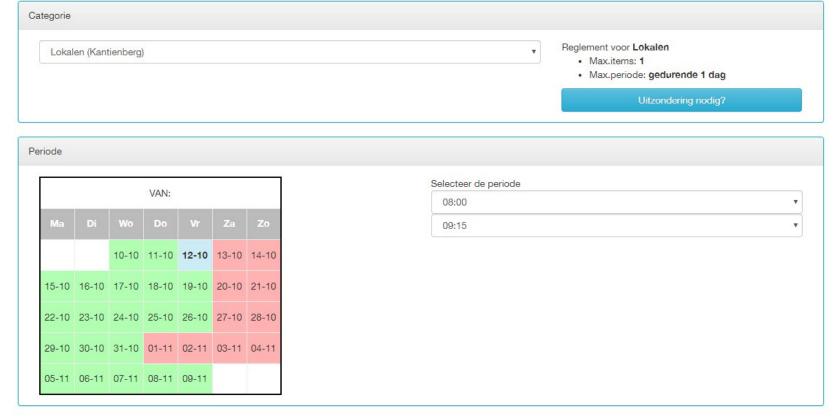
Reserving: step by step: Timeperiod



- Some items you can reserve per day.
- Use the calendar to select the day of pickup ('VAN:') and the day of return ('TOT:')



Reserving: step by step: Timeperiod



Some items you can reserve for a period during a day.

Use the calendar to select the day of use ('VAN:') and the period in which you want to use it ('selecteer de periode')



Reserving: step by step: Items



- In the field 'Items' all available items during the selected period are shown.
- Click the item to select.
- The (i)-logo shows some extra info



Reserving: step by step: Your reservation



- In the 'Uw reservatie' field you can submit your reservation.
- Agree with the rules, if shown, otherwise the 'reserveer'-button won't activate.



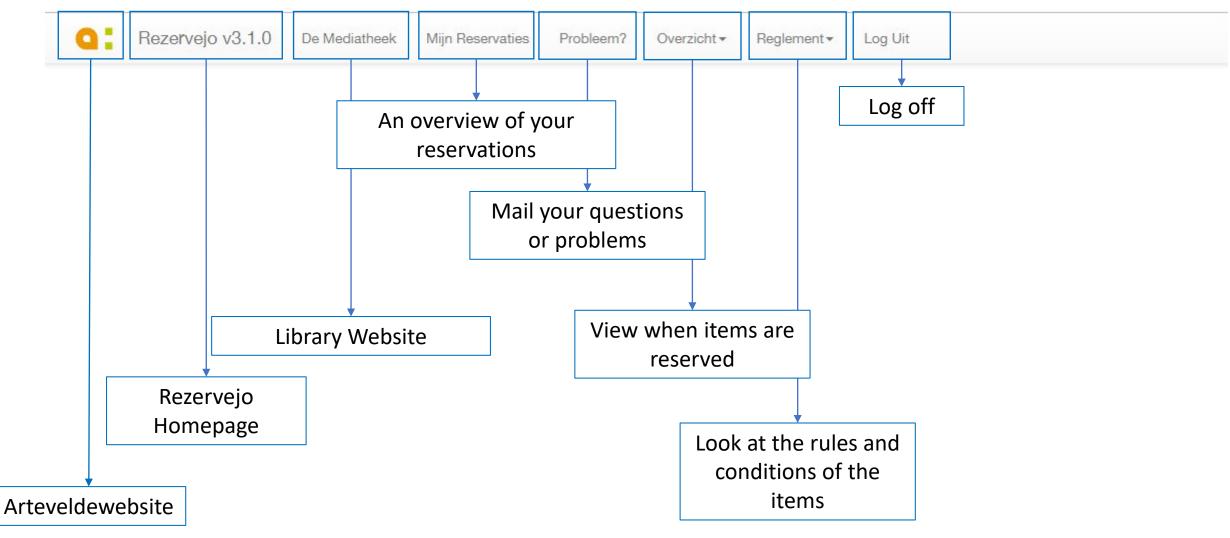
Reserving: step by step: Success



- If the reservation is successful, you'll see a notification in a green field.
- If it failed, you'll see some instructions on how to make the reservation, or error-info to mail to our developers.

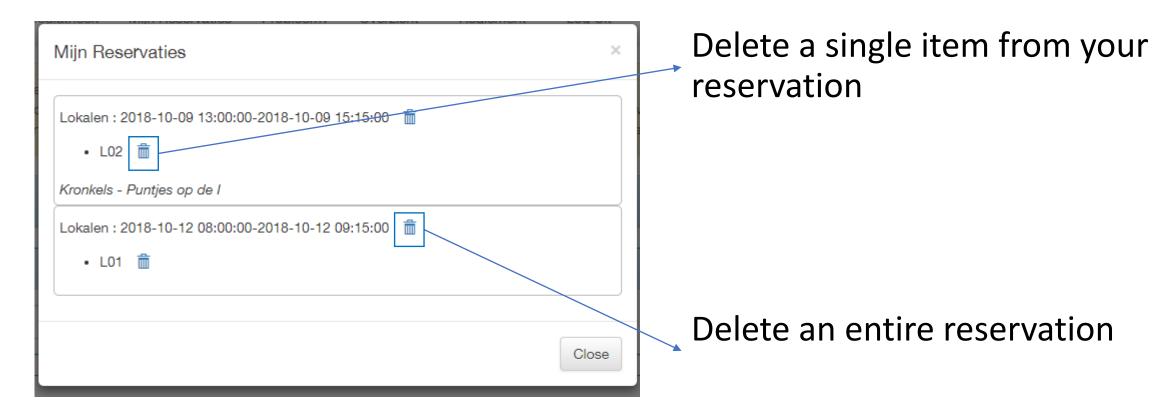


Navigation





Mijn reservaties





Questions?

 Do you have any more questions? Email lennert.holvoet@arteveldehs.be